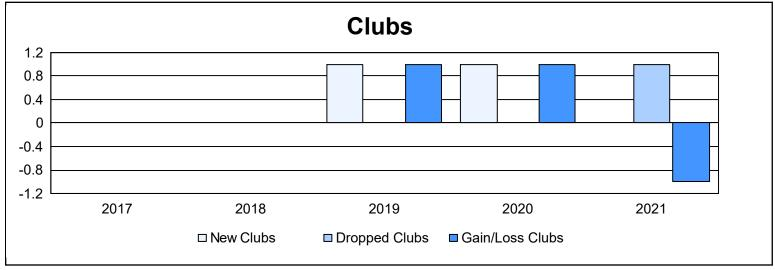
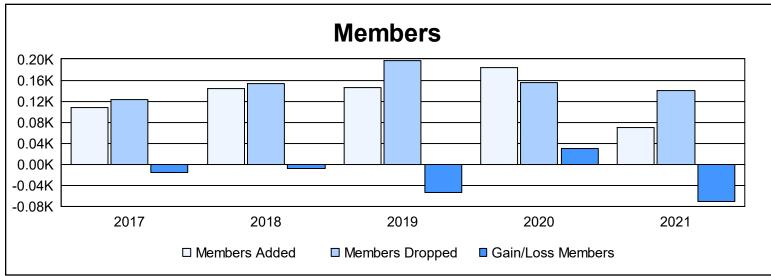
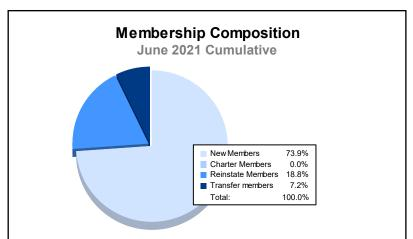
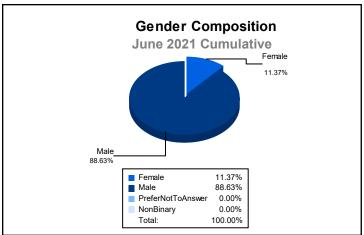
District 110CW As of June 2021 Cumulative

Year	New Clubs	Dropped Clubs	Gain/ Loss Clubs	New Members	Charter Members	Reinstate Members	Transfer Members	Total Member Added	Total Members Dropped	Gain/ Loss Members
2016-2017	0	0	0	96	0	6	5	107	123	-16
2017-2018	0	0	0	110	0	22	12	144	153	-9
2018-2019	1	0	1	100	21	8	16	145	198	-53
2019-2020	1	0	1	138	23	10	13	184	155	29
2020-2021	0	1	-1	51	0	13	5	69	140	-71
Average	0	0	0	99	9	12	10	130	154	-24









MBR0065 Page 2 of 2 5/10/2022 2:53:18AM